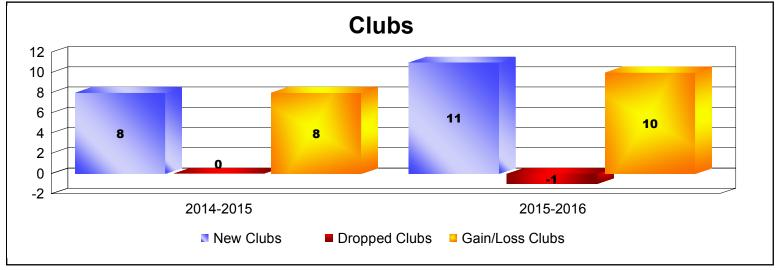
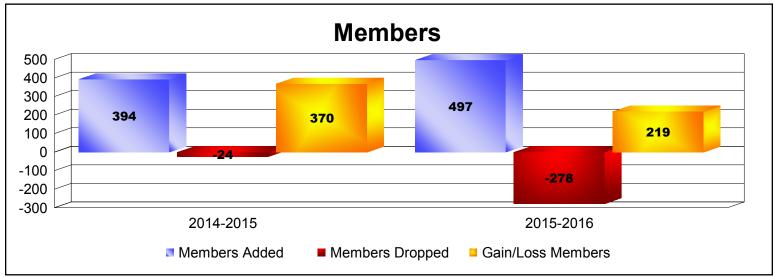
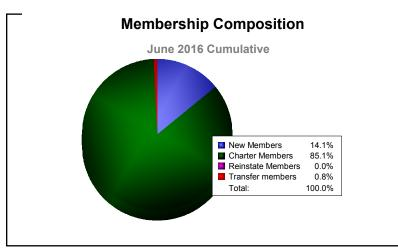
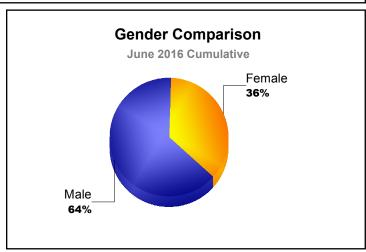
District 394 As of June 2016 Cumulative

Year	New Clubs	Dropped Clubs	Gain/ Loss Clubs	New Members	Charter Members	Reinstate Members	Transfer Members	Total Member Added	Total Members Dropped	Gain/ Loss Members
2014-2015	8	0	8	0	394	0	0	394	-24	370
2015-2016	11	-1	10	70	423	0	4	497	-278	219
Average	10	-1	9	35	409	0	2	446	-151	295









MBR0065 Page 1 of 1 9/15/2016 10:45:41AM